
# **Location Highlights...**




**Mahatma Gandhi Medical College** (Less than 1 Km)



(1.5 Kms)



Alpha Engg. College and CBSC School




Rajiv Gandhi Engg. College (1.2 Kms)




(Less than 2.5 Kms)





**Pondicherry Tourism Spot Beach Paradise** 



1200 years old Sivan Temple at Bahour (1.5 Kms)

#### 15 2913 16,17 1800 18 1876 19 2634 20-30 1800 31 1258 32 1186 33-43 1800 44 2536 45 1937 П 46-47 1800 48 2584 64 2128 65,66 1800 67 2021 68 2391 69-79 1800 80 1086 81 1014 82-92 1800 93 2304 94 2140 95,96 1800 97 1772 97a 3506 103 2346 104 1587 105 1497 106 1741 107-111 1800

Ш

П

Sq.Ft.

PLOT NO.

112

113

114

115

118

123a

124

138

139

146

147

148

149

155

156

169

170

182

183

196

197

150-154

157-168

171-181

184-195

198-200

1589

116,117

119-123

125-137

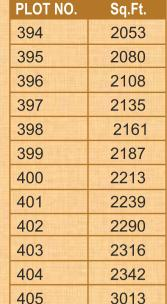
140-145

PLOT NO.

Sq.Ft.	PLOT N
2422	200a
1800	202a
2312	206, 2
2056	208
1800	209-21
2984	215
1800	216
1242	217
1507	218
1800	219
1418	220
1233	234-24
1800	249
1474	250
1320	251
744	252
2597	253
1800	253a
1670	254-26
1007	281-29
1800	293
2487	294
2722	295
1800	296
2699	297
1050	298
1589	299
2687	300
1499	301

LOT NO.	Sq.Ft.	PLOT NO.	Sq.Ft.
200a	8939	303	1961
.02a	11888	304	1893
206, 207	1589	305	1842
208	2432	320-334	1800
209-213	1800	334a	1182
15	1473	335	1800
216	1541	335a	987
17	1607	336-349	1800
18	1672	364	2060
19	1738	365	1968
20	1786	366	1876
34-248	1800	367	1784
49	1672	368	1693
250	1389	369	1420
251	1330	371	1869
252	1317	374	1355
253	1800	375	1356
253a	1192	376	1358
254-267	1800	377	1359
81-292	1800	383a	1800
93	2276	384a	1800
94	2620	384b	1748
95	2348	385b	3617
96	2319	386b	2301
97	2291	387b	2320
98	2263	388b	2340
99	2226	389b	2360
800	2167	391	2030

PLOT NO.	Sq.Ft.
394	2053
395	2080
396	2108
397	2135
398	2161
399	2187
400	2213
401	2239
402	2290
403	2316
404	2342
405	3013





## PROJECT SNAPSHOT

Located at Puducherry - Cuddalore Road, adjacent to Mahatma Gandhi Medical College and Research Institute. Excellent ambience and serene atmosphere, Proximity to major Medical and Engineering Colleges, Hospitals and Industrial

Sorgha Bhoomi, a unique project with extraordinary amenities and intelligent landscaping. It has been spread over 25 acres with PPA approval which is centrally located off Puducherry to Cuddalore Road. A complete integrated Town Ship which has 394 plots, Community Hall, Shopping Mall Area.

#### **DISTANCE FACTOR**

- From Bus stand 18 Kms.
- From Railway station 16 Kms.
- To Beach 3 Kms.
- To Cuddalore 7 Kms.

### **AMENITIES**

- PPA Approved Layout.
- Gated Community Layout.
- Layout developed with 40 Feet, 30 Feet and 23 Feet Black top Road.
- Plots ranging 744 11888 Sq.Ft.
- Developed with OSR and Landscaped Children's Park.
- Developed with Community Hall and Shopping Mall Area.
- Layout surrounded by Residential Area.
- Ready to construct plots.
- Easy access to Transport Facilities.
- Availability of good ground water.
- Bank Loan available.





**Head Office:** 

No. 1, Rajendran Colony, Arunachalam Road, Saligramam, Chennai-600 093, Tamilnadu, India E-mail: info@jsparadise.com Web: www.jsparadise.com

Site address: No. 1, Pinnachi Kuppam Road, Bahour Commune, Puducherry - 607 402. Near Mahatma Gandhi Medical College & Research Institute, Off Puducherry - Cuddalore

East Coast Road.

Contact:



2098

2030

302

392

393

2032

2181



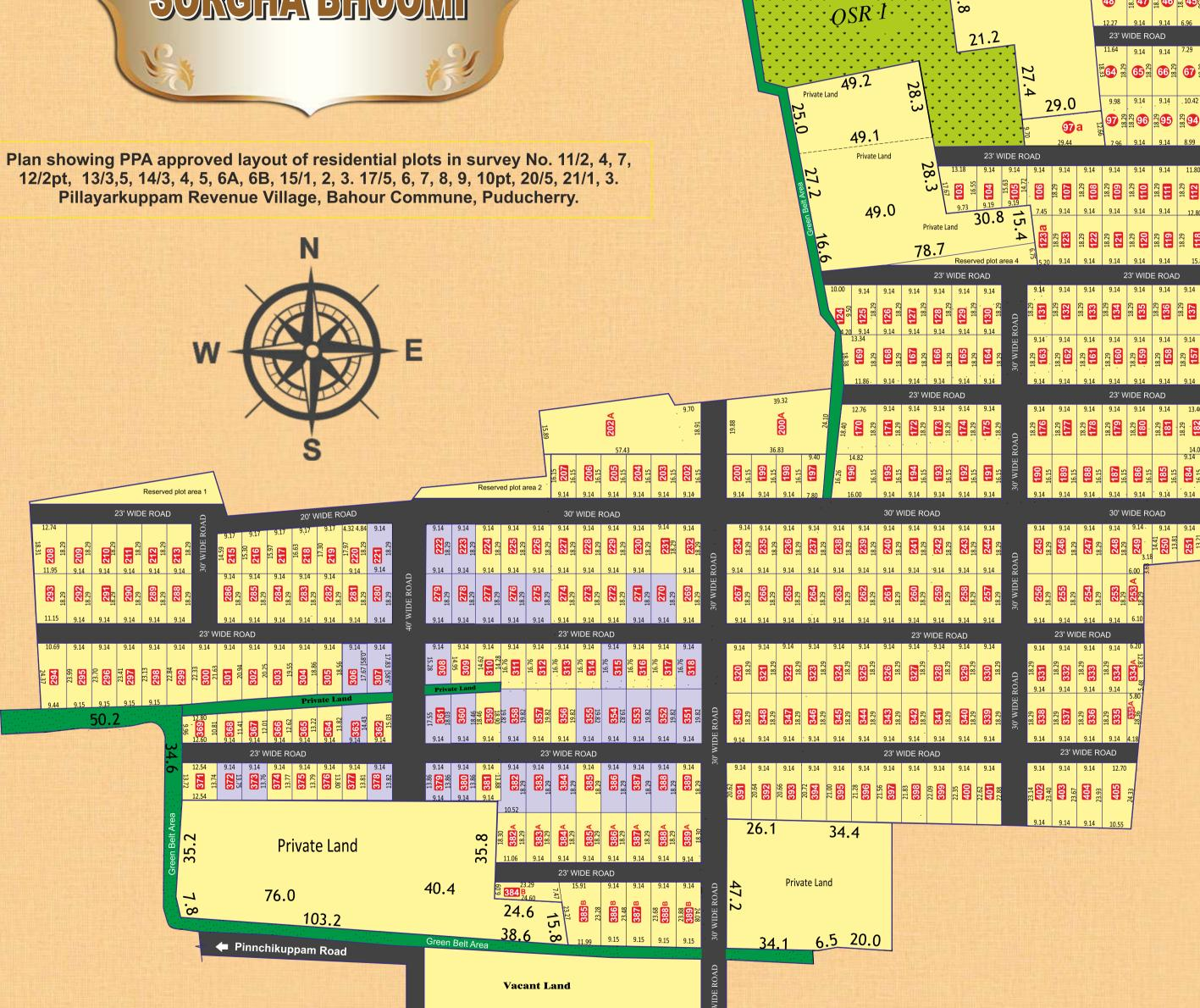
**INTEGRATED RESIDENTIAL TOWNSHIP PUDUCHERRY** 


> **RERA APPROVAL NO.** 30/8/PRERA/REP(P)/PDY/2019





12/2pt, 13/3,5, 14/3, 4, 5, 6A, 6B, 15/1, 2, 3. 17/5, 6, 7, 8, 9, 10pt, 20/5, 21/1, 3. Pillayarkuppam Revenue Village, Bahour Commune, Puducherry.





23' WIDE ROAD

23' WIDE ROAD

23' WIDE ROAD

26 8 27 8 28 8 29 8 30

23' WIDE ROAD

## **AREA DETAILS**

Total Plot Area	68826.41 Sq.M
Park - Open space Area	7508.10 Sq.M
Road Area	21786.43 Sq.M
Total Layout Area	98120.94 Sq.M



Pinnchikuppam Road

TO ECR →

Private Land

